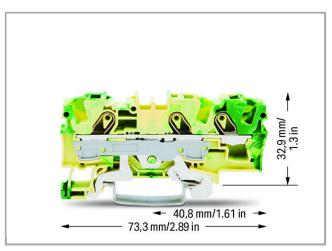
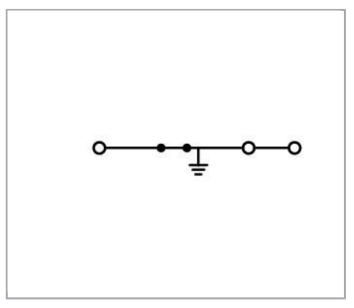
3-conductor ground terminal block;  $6 \text{ mm}^2$ ; suitable for Ex e II applications; side and center marking; for DIN-rail  $35 \times 15$  and  $35 \times 7.5$ ; Push-in CAGE CLAMP®;  $6,00 \text{ mm}^2$ ; green-yellow



www.wago.com/2006-1307







# Data Connection data

Connection technology

Push-in CAGE CLAMP®

Actuation type

Push-in

Subject to changes.

WAGO Kontakttechnik GmbH & Co. KG

Hansastr. 27 32423 Minden

Phone: +49571 887-0 | Fax: +49571 887-169 Email: info.de@wago.com | Web: www.wago.com

www.wago.com/2006-1307



	Open Tool Slot	
Connectable conductor materials	Copper	
Nominal cross section	6 mm <sup>2</sup>	
Solid conductor	0.5 10 mm² / 20 8 AWG	
Solid conductor, push-in termination	2.5 10 mm² / 14 8 AWG	
Fine-stranded conductor	0.5 10 mm² / 20 8 AWG	
Fine-stranded conductor with ferrule with plastic collar	2.5 6 mm² / 16 10 AWG	
Fine-stranded conductor with ferrule, push-in termination, from	2.5 6 mm² / 16 10 AWG	
Strip length	13 15 mm / 0.51 0.59 inch	
Total number of connection points	3	
Total number of potentials	1	
Number of levels	1	
Type of wiring	Front-entry wiring	
Note (conductor cross-section)	Depending on the conductor characteristic, a conductor with a	
	smaller cross section can also be inserted via push-in termination.	
Number of jumper slots	2	

# **Geometrical Data**

Width	7.5 mm / 0.295 inch
Height from upper-edge of DIN-35 rail	32.9 mm / 1.295 inch
Depth	73.5 mm / 2.894 inch

#### Mechanical data

Design	horizontal
Type of mounting	DIN-35 rail
Marking level	Center/side marking

# **Material Data**

Color	green-yellow
Insulating material	Polyamide 66 (PA 66)
Fire load	0.187 MJ
Weight	20.3 g

#### Commercial data

Product Group	22 (TOPJOB S)
Packaging type	BOX
Country of origin	DE

# Subject to changes.

WAGO Kontakttechnik GmbH & Co. KG Hansastr. 27

32423 Minden

Phone: +49571 887-0 | Fax: +49571 887-169 Email: info.de@wago.com | Web: www.wago.com Do you have any questions about our products?

We are always happy to take your call at 01788 568 008.

Email: info.de@wago.com | Web: www.wago.com

www.wago.com/2006-1307



GTIN		4017332999717	
Customs T	ariff No.	85369010000	
Approvala	/ Certificates		
Country spe	cific Approvals		Certificate
Logo	Approval	Additional Approval Text	name
CCA	CCA DEKRA Certification B.V.	IEC 60947	NTR NL 7311
	CCA	IEC 60947	71-
KEMA	DEKRA Certification B.V.	IEG 00347	101179
<b>(I)</b>	CSA DEKRA Certification B.V.	C22.2 No. 158	1543858
Ship Approv	als		Certificate
Logo	Approval	Additional Approval Text	name
ABS.	ABS American Bureau of Shipping	EN 60947	14- HG1293677- PDA
BUREAU	BV Bureau Veritas S.A.	EN 60947	38586/A0 BV
DNV-GL MARITIME	<b>DNV GL</b> Det Norske Veritas, Germanischer Lloyd	-	TAE00001V2
CLACHE THE AMERICAN	<b>LR</b> Lloyds Register	EN 60947	91/20112 (E9)
UL-Approva	Is		Cortificato
Logo	Approval	Additional Approval Text	Certificate name
Subject to ch	nanges.		
Hansastr. 27 32423 Minde		Do you have any questions about our products? We are always happy to take your call at 01788 568	008.





**UL**UL International Germany GmbH


UL 1059 E45172

# **Installation Notes**


#### Inserting a conductor



All conductor types at a glance



Terminating solid and ferruled conductors via push-in connection.



Inserting conductors via push-in termination.

**Solid conductors** with cross-sections from either one size above, or up to two sizes below, the rated cross-section can be simply pushed in – no tools needed.


Subject to changes.

WAGO Kontakttechnik GmbH & Co. KG Hansastr. 27 32423 Minden

Phone: +49571 887-0 | Fax: +49571 887-169 Email: info.de@wago.com | Web: www.wago.com

www.wago.com/2006-1307





Inserting a conductor via operating tool.

Connecting fine-stranded conductors without ferrules, or small cross-sectional conductors that cannot be pushed in, is performed similarly to the original CAGE CLAMP® – just use an operating tool.

#### The smart feature:

To open the clamp, the operating tool is inserted vertically. The conductor entry is less than 15 degrees for easier wiring.

Jumpered


Subject to changes.

WAGO Kontakttechnik GmbH & Co. KG Hansastr. 27 32423 Minden

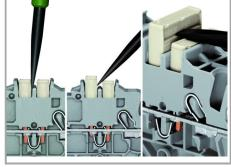
Phone: +49571 887-0 | Fax: +49571 887-169 Email: info.de@wago.com | Web: www.wago.com

www.wago.com/2006-1307





The push-in type jumper bar system is based on the common plug and socket principle. Each terminal block is spring-loaded with a double socket and a resilient CrNi steel spring. The jumper contact material is pure electrolytic copper, which allows for an extremely small design capable of carrying the full-rated current of the terminal block. Ground terminal blocks can also be commoned using the same jumper system. Custom jumpers are created by breaking and removing jumper contacts (2000, 2001, 2002, 2004 Series).




Removing a push-in type jumper bar.

Insert the operating tool between the jumper and and partition wall of the dual jumper slots, then lift up the jumper.

Place the operating tool in the center of jumpers up to five contacts (see above), or alternately on both sides for jumpers with more than five contacts.

#### Jumpered



This star point jumper has been specially developed to create a "star point" and is used on motor terminal boards equipped with TOPJOB® S rail-mount terminal blocks.

#### Testing

Subject to changes.

WAGO Kontakttechnik GmbH & Co. KG Hansastr. 27 32423 Minden

Phone: +49571 887-0 | Fax: +49571 887-169 Email: info.de@wago.com | Web: www.wago.com

www.wago.com/2006-1307






The modular TOPJOB® S connectors also connect conductors of the same size as the terminal blocks being used.




TOPJOB® S Connectors with a 2 mm Ø test socket for testing voltage via 2-pole voltage tester



Rail-mount terminal block assembly for electric motor wiring




Test plug adapter (2009-174, CAT I) for 4 mm Ø plugs – compatible with 2000 to 2016 Series




Testing tap (2009-182) for tool-free connection of test cables up to 2.5 mm² (12 AWG) – compatible with 2000 to 2016 Series

#### Marking



Snapping WMB Inline markers into marker slots.



Subject to changes.

WAGO Kontakttechnik GmbH & Co. KG Hansastr. 27 32423 Minden

Phone: +49571 887-0 | Fax: +49571 887-169 Email: info.de@wago.com | Web: www.wago.com

www.wago.com/2006-1307





TOPJOB® S 2009-193 Group Marker Carrier (equipped with a marking strip) for all 2001 to 2016 Series TOPJOB® S Rail-Mount Terminal Blocks

Do not use on an end plate!

# **Product family**

# TOPJOB® S

TOPJOB® S: In various industrial applications and modern building installations, WAGO's wide and versatile range of rail-mount terminal blocks provides more than just reliable electrical connections.

Show all products from the family

Subject to changes.

WAGO Kontakttechnik GmbH & Co. KG Hansastr. 27 32423 Minden

Phone: +49571 887-0 | Fax: +49571 887-169 Email: info.de@wago.com | Web: www.wago.com